

Christmas OPEN HOUSE

WEDNESDAY, NOVEMBER 1, 5-8 PM

Primitive, Vintage & Made Christmas. Drinks, snacks & holiday music provided. Vintage Christmas added throughout the season

*We will be closed the weekend prior to this event, October 26–29. *No early sales.*



LOCATED IN THE OLD JONES GROCERY STORE BUILDING

We sell & buy all year! (Including vintage Christmas!)

D COTTONWOOD

400 1st Street | Utica, NE | **402.630.6718**

Ø @oldcottonwood f

EVERY WEEK!

Thursday/Friday

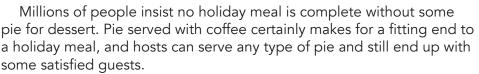
10:00am-5:00pm

Saturday 10:00am-4:00pm

Sunday 12:00-4:00pm

QUALITY PRIMITIVES

Homemade pie makes for a perfect ending to a holiday meal



Though pie afficionados typically have their own go-to pie, pumpkin pie is especially popular at the holiday dinner table. Hosts who want to cater to the masses can serve up the following recipe for "Pumpkin Pie" courtesy of Emily Luchetti's "Classic Stars Desserts" (Chronicle Books). Featuring homemade pumpkin purée and cream, this recipe is sure to make guests happy this holiday season.

PUMPKIN PIE

Serves 8

Ingredients

5
3large eggs
sljdflsajdfkljskdf
1⁄2 cupfirmly packed light brown sugar
1/2 cupdark corn syrup
1½ cups heavy whipping cream
1½ cups pumpkin purée, homemade
(see below)
1tbsprum
1 tsp ground cinnamon
³ 4 tspground ginger
/½ tspsalt
1prebaked 9½-inch pie crust
1recipe chantilly cream (see below)

Steps

- 1. Preheat the oven to 350 F.
- 2. In a large bowl, whisk together the eggs and brown sugar until blended. Add the corn syrup and whisk until smooth. Whisk in the cream, pumpkin purée, rum, cinnamon, ginger, and salt until well mixed. Pour into the prebaked pie crust.
- 3. Bake until the filling is set, about 30 minutes. Let cool to room temperature. Serve with the chantilly cream.

PUMPKIN PURÉE Makes 2½ cups

Ingredients

2¹/₂ lbs sugar pumpkins ¼ cup..... water

Steps

Chef's Tip

The pie may be

advance, covered and refrigerated.

made a day in

Bring to room

before serving.

temperature

- 1. Preheat the oven to 325 F. Cut each pumpkin into sixths. Scrape out the seeds and any stringy pulp. Put the pumpkin pieces, cut-side up, and the water in a baking pan and cover the pan with aluminum foil. Bake until soft when pierced with a fork, about 1 hour and 10 minutes.
- 2. Remove from the oven and, when cool enough to handle, scoop out the flesh with a spoon and purée in a food mill or food processor. If the purée is watery, place it in a large sauté pan and cook over medium heat, stirring frequently, until thick. The timing will depend on how watery the purée is.
- 3. Let cool, cover and refrigerate until using.

CHANTILLY CREAM

Makes about 2¼ cups

Ingredients

- 1 cup......heavy whipping cream
- 1/2 tsp.....vanilla extract
- 1 tbsp..... granulated sugar
- 1. Put the cream, vanilla and sugar in a bowl and whip by hand with

a whisk or with an electric mixer on medium speed until soft peaks begin to form. The cream should hold its shape but still be very smooth.

2. Cover and refrigerate until serving.

Chef's tip

You can whip the cream an hour or two in advance, cover and refrigerate it. If it sits longer than that, it will start to thin out and you will need to rewhip it lightly before using. A few quick stirs with a whisk will do the trick.

SUBWAY ANY GRUUP NYSIZE **WE'VE GOT YOU COVERED**



Advance notice may be required.

5335 O ST

All snack brands are registered trademarks owned by Frito-Lay North America, Inc. © 2023 © 2023 The Coca-Cola Company. "Coca Cola", "Diet Coke", and "Sprite" are registered trademarks of The Coca-Cola Company. @/© Subway IP LLC 2023.



Simple tricks to disentangle holiday lights

The joyous holiday season is enhanced by the beautiful and festive decorations that adorn homes and businesses during this special time of year. Twinkling lights are part of the holiday decorating equation. However, tangled lights in storage bins and boxes can sap anyone's holiday spirit.

Christmas lights can turn into a tangled mess no matter how hard people work to avoid such an outcome. Christmas lights get tangled partly because of their design. There is a metal wire inside the cord to help with the packaging of the lights, which gives the cord a natural curve. Furthermore, most light cords are made from twisted or braided wires that have spaces throughout. The lights themselves can get snagged in these pockets between the wires.

Although it can be frustrating to deal with tangled lights that look like balls of yarn in a knitting basket, there are ways to disentangle them with relative ease — and then pack them in a way that can reduce further tangles.

Begin by plugging all lights into the outlet to see if they work. If most of the bulbs are burnt out or the lights do not go on at all, discard the strand. There's no point untangling lights only to learn they don't work.

Start slowly, beginning on the plug end, when untangling the lights. Keep the strand you're working on separate from the other lights so they do not inadvertently become entangled. Tackle this job in a space with a lot of room. Lay the lights out on a large table or sit on the floor to do the untangling.

Utilize a pen or pencil to fish out more stubborn snags. This can help you loosen any knots and make it easier to pull snags through.

Lay the untangled strands out in a safe area away from your working space as you work through each strand.

One of the ways to avoid the hassle of tangled lights is to remember to store the lights in ways that will reduce their propensity for tangling in the first place.

- Rather than wrap lights around your hand or arm to condense the strand, use something else. A piece of cardboard, a hanger and some PVC tubing can keep lights from becoming tangled.
- Store lights in a zip-top bag to keep them from tangling with other strands stored together.
- Save the original boxes and return the lights to them after each use.
- Icicle lights have hanging strands of lights on longer strands, which can



compound tangling issues. Use a rubber band to gather the hanging "icicles" together, or use some plastic wrap for the same purpose.

- Invest in a cord reel, similar to what you might use for a garden hose. Longer light strands or wires are stored on such reels, and they can be used with Christmas lights.
- Patience and care can prevent holiday lights from becoming tangled.





- UNIQUE GIFT IDEAS for the holidays
- ARTWORK for your home
- NEBRASKA WINE, craft beer, vodka & whiskey for your holiday parties

514 SEWARD ST. • SEWARD

• **RENT OUR GALLERY SPACE** for your business or holiday party Call Alison for details at 402-641-8211

Upcoming Events

SHOP EVENT Saturday, Nov. 4th 10 a.m.–6 p.m. w/ Allure, Bottle Rocket & Squire Wards

HOLIDAY OPEN HOUSE Sunday, Nov. 5th

12-5 p.m.

FREE WASSAIL* & FREE KIDS' ART PROJECT Saturday, Nov. 25th 4-6 p.m. *Wassail-hot spiced cider.

- HOLIDAY OPEN HOUSE Sunday, Dec. 3rd 1–4 p.m. FEATURED ARTISTS
- David DorseyCatherine Easton
- Tammy Miller
- Jeena Walkinshaw

SHOP LOCAL & SUPPORT YOUR NEIGHBORS

Nebraska's Best Kettle Corn G.F.W.C



Christmas Season! Caramel Apple Cinnamon Candy Cane Peppermint Bacon Cheddar - really! Custom Orders Parties Gifts

See us at Christmas Celebration Downtown Seward Nov 25 all day & Christmas Lighted Parade

5:30PM Be there!

G.F.W.C. - SEWARD JUNIOR WOMEN'S CLUB 43RD ANNUAL



Saturday, November 18, 2023 9:00 a.m. to 3:00 p.m.

Seward County Fairgrounds - Ag Pavilion & Harvest Hall





RESTORED OLD PHOTOS

MAKE THE PERFECT GIFT

HIGH-QUALITY RESTORATION SERVICES AT AN AFFORDABLE PRICE Now offering Custom gifts, Memorial plaques, photo packages and so much more!



Support local Artist/ Businesses & know you made a diffrence this season Thank you from my family to yours and Happy Holidays!

Page 7

Furniture • Home Decor Wall Art • Design Inspiration





Paula Míller Artist & Designer





OPEN ON DECEMBER 20TH FROM 1-5

UINCE

FREE SCARF WITH A \$75 PURCHASE WHILE QUANTITIES LAST EXPIRES 12-2-23 PRESENT AT CHECKOUT

CLOTHES+HOME

20% OFF TOTAL PURCHASE EXPIRES 12-2-23

PRESENT AT CHECKOUT



PRESENT AT CHECKOUT



NUVEMBER 25 National Shop Small Saturday











Saturday, November 11 9:00 am-4:00 pm

\$3 Admission (Children 12 & Under FREE)





Prep: 20 Min | Cook: 35 Min Houska | Czech Braided Bread Yield: 2 Loaves Ingredients • ¹/₂ cup warm water (105°–115°F) • 8-81/2 cups bread flour, divided 2 (1/4 oz) packages active dry yeast • 1 cup unsalted butter 1¹/₂ cups whole milk, scalded and 1 tsp grated lemon zest 1 cup seedless golden raisins cooled • 1 cup granulated sugar (soaked 5 min & drained) • ¹/₂ cup chopped or slivered almonds

- 2 tsp salt ¹/₂ tsp ground mace
- 2 large eggs, beaten

Egg Wash: 1 large egg yolk, 1 tbsp water

Instructions

- 1. In a large bowl, dissolve yeast in warm water; let stand 5 mins.
- 2. Stir in milk, sugar, salt, mace, eggs and 3 cups of the flour to make a batter. Set aside.
- 3. Sift 5 cups flour into a large mixing bowl. Thoroughly blend in butter.
- 4. Stir down the batter; add lemon zest, raisins and almonds.
- Add to flour mixture. Stir in enough remaining flour to 5. form a soft dough. Knead 10-12 mins by hand or with a dough hook until smooth and elastic.
- Place in a greased bowl; cover; let rise until doubled. Punch down; divide in half; cover; let rest 10 mins.
- Dough Shaping:
- To shape, divide each half into 10 pieces: 4 larger 8. pieces; 4 slightly smaller pieces; and 2 small pieces. Roll all pieces into 16-inch ropes, tapering the ends.
- Place the four largest ropes on a greased baking sheet and braid. Pinch ends together. Using the side of your

hand, indent the center of the braid lengthwise. Braid the 4 smaller pieces and lay this braid lengthwise on top of the first braid; indent again. Twist the final two pieces together and lay on top of second braid. Pinch all ends together and tuck underneath the loaf. Fasten ends and top with about 5 toothpicks so the loaf will hold its shape during baking.

- 10. Cover; let rise until doubled.
- 11. Preheat oven to 350*
- 12. Beat egg yolk with 1 tbsp water; brush on braids.
- 13. Bake in preheated 350°F oven 35 to 40 mins or until the internal temperature registers about 200°F. If top browns too quickly, tent with foil. Cool; remove picks.



Western United **Mutual Insurance** 116 W 3rd St • Wilber (402) 821-2370 westernunited.net





Greeial Lighting Christmas Open House THURS., NOV. 9TH • 5:00-8:00 PM

(vine & Hors d'oeures 25% OFF Christmas 40% OFF Fall

PLUS additional mark downs throughout the shop

FRI., NOV 10TH • CHRISTMAS 15% OFF

SAT., NOV. 11[™] • CHRISTMAS 15% OFF 9:00 AM—1:00 PM

Merle's Flower Shop

626 Seward St. • Seward 402-643-6618



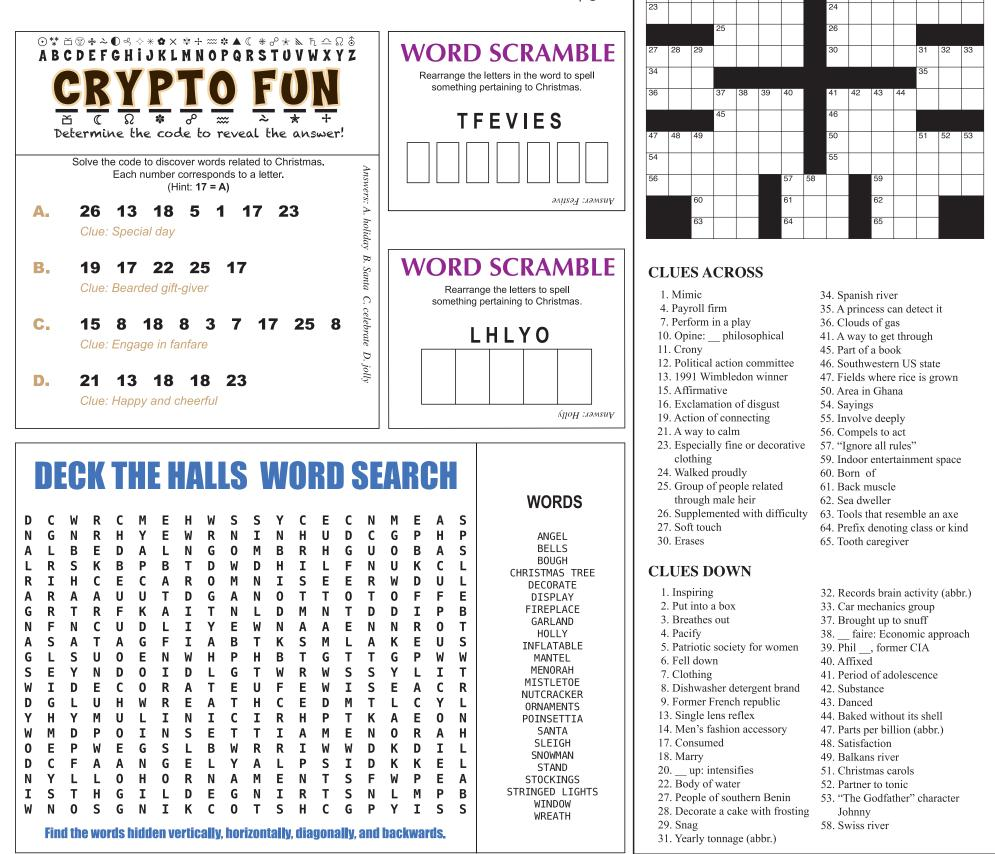
SUNDAY	MONDAY	TUESDAY	WEDNESDAY	THURSDAY	FRIDAY	SATURDAY
			1	2	3	4 Cattle Classic Basketball Tournament at Concordia
			Christmas Kickoff/Open House at Old Cottonwood in Utica - 5:00pm-8:00pm	Allure Fashions Holiday	Open House Nov. 2-5th Second Closet	Christmas Arrives Open House at Liberty House
			GFWC NFWC Fall HS Girl's		Holiday Open House 10:00am-5:00pm	Second Closet Holiday Open House - 9:00am-4:00pn
			Only Writing Workshop – Civic Center - Please RSVP		Cattle Classic Basketball Tournament at Concordia	Holiday Sip & Shop with Allure, Bottle Rocket, Red Path & Squire Ward's 10:00am-6:00pm
5	6	7	8	9	10	11
Blue Bench Gifts Annual Open House – Noon–5:00pm		Rue 6 Lasagna Night 5:00pm	GFWC Seward Womans Club Meeting - 1:30pm Civic Center	Pac N Save Wine Tasting 4:00pm-7:00pm	Holiday Open House at Merle's Flower Shop with hot cider	Holiday Open House at Merle's Flower Shop with hot cider 9:00am-1:00pm
Red Path Gallery & Tasting Room Holiday Open House – Noon–5:00pm				Special Lighted Open House at Merle's Flower Shop with wine & refreshments	9:00am-5:00pm	Seward United Methodist Church Annual Bazaar 9:00am-1:00pm
Second Closet Holiday Open House - Noon-4:00pm				5:00pm-8:00pm	1.	Squire Ward's Huskers vs. Maryland - TBD
12	13	14	15	16	17	18
St. Gregory the Great Seminary		Rue 6 Concordia Faculty	Concordia University			SHOP SMALL IN SEWARD
/isitor Sunday 10:00am Mass followed by tours and 5:30pm Vespers		Mixer – 5:00pm	Open House & Tree Lighting, Steps of Weller Hall – 7:00pm			Shop local at Chapters Book & Gifts! Liberty House Snowflake/
						Snowman Sale Squire Ward's Hus <mark>kers at</mark>
						Wisconsin - TBD
19	20	21	22	23	24	25
	Gingerbread House Entries are due for		Junto Open – Noon–6:00pm	HAPPY THANKSGIVING	Allure Fashion's Black Friday Sale	NATIONAL SHOP SMALL Business Saturday
	judging at the Civic Center 6:00pm-8:00pm			Junto – Closed Rue 6 – Closed	Junto - Closed	SEWARD CHRISTMAS FESTIVAL & LIGHTED
				Squire Ward's – Closed SCCDP Office – Closed	SCCDP Office – Closed	PARADE
26	27	28	29	30	Notes:	
Advent Worship I at Seward Inited Methodist – 9:30am & 5:30pm	Allure Fashions Cyber Monday Sale	Rue 6 Holiday Cocktail Menu Reveal			cultivatesev	ristmas Festival Events visit: vardcounty.com posters at local businesses
unto Open – Noon–6:00pm					Remember to Shop Loo	cal - Shop Seward County!

DECEMBER 2023

SUNDAY	MONDAY	TUESDAY	WEDNESDAY	THURSDAY	FRIDAY	SATURDAY
esday Dec 19 - 6:00pm-8:00	rs: Sundays (Dec. 3,10,17) – 1)pm; Thursdays & Fridays – 6:0 ays & Saturdays – Noon–9:00p lay Jan 4	0pm-8:00pm			1 Rue 6 Closed for Blue Jay Bash Gathering on the Blue Christmas Antiques 4:00pm-9:00pm at Bottle Rocket Brewery Christmas Buffet 4:30pm - 6:30pm at Cattle Conference Room, Janzow Campus Center	2 Christmas Buffet 4:30pm - 6:30pm at Cattle Conference Room, Janzow Campus Center Christmas at Concordia Concerts 3:00pm & 7:00pm
					Christmas at Concordia Concert 7:00pm at St. John Lutheran Church "Stuff the Cruiser" Toy Drive at Wal-Mart, Dollar General, TSC	at St. John Lutheran Church "Stuff the Cruiser" Toy Drive at WalMart - 9:00am-3:00pm
3	4	5	6	7	8	9
Advent Worship II at Seward United Methodist – 9:30am & 5:30pm Red Path Gallery & Tasting Room Holiday Open House 1:00pm–5:00pm Christmas at Concordia Concert 3:00pm at St. John Lutheran Church	169th Birthday of the Nebraska National Guard featuring The Columbus Jazz Orchestra – 7:00pm Weller Hall, Concordia University		United Women In Faith Christmas Luncheon at UMC – 11:30am	Squire Ward's Self Check- out Employee Christmas Party – 7:30pm	Living Word Lutheran Church Annual Cookie Walk & Hand-Crafted Gifts 4:00pm–7:00pm	Living Word Lutheran Church Annual Cookie Walk & Hand- Crafted Gifts – 9:00am-Noon Pac N Save Wine Tasting 4:00pm-7:00pm Rue 6 Holiday Jazz Date Night Dinner (Reservations only) Bottle Rocket Comedy Christmas Special – 8:00pm
St. Gregory the Great Seminary Advent Vespers & Carols – 7:00pm			Olde Glory Annual	Christmas Play – "Not a Crea	 ture Was StirringNot Even a M	
10	11	12	13	14	15	16 Union Bank & Trust
Olde Glory Annual Christmas Pla StirringNot Even a Moose" De Advent Worship III at Seward United Methodist 9:30am & 5:30pm	e 7-11th		GFWC Seward Womans Club Christmas Luncheon "A German Christmas!" Featuring area choir and SHS International Students. Reservations required. 12:30pm, West Fireplace Room Community Supper – 5:00pm & Children's Christmas Pageant – 6:30pm at UMC	Squire Ward's Ugly Christmas Sweater Party 7:30pm	Olde Glory hosts "Christmas Music & Dessert with Sally Jost" Union Bank & Trust Holiday Open House 8:00am-5:00pm	Holiday Open House 8:00am-5:00pm Seward Rotary Club/SHS FCCLA "Breakfast with Santa" Opens at 9:00am. Program at 9:15! Civic Center Basement – One hour! \$1 per person WHSOTA Annual Holiday Show at SHS – 3:00 & 7:00 pm Squire Ward's Pictures with Bad Santa Night – 8:00pm
17	18	19	20	21	22	23
Advent Worship IV and Music Celebration Worship 9:30am & 5:30pm at UMC			Blue Christmas Worship 6:30pm at UMC		Junto Open Noon-9:00pm Veterans Buddy Check at Bottle Rocket 7:00pm-9:00pm	Rue 6 Stocking Stuffer Night Junto Open Noon-9:00pm
24 Junto - Closed	25 MERRY CHRISTMAS	26	27	28	29	30
Blue Bench Gifts Open Noon-5:00pm Seward United Methodist Church Worship Services: 9:30am, 5:30pm, 7:30pm 31 New Year's Eve at Squire Ward's New Year's Eve Dinner at Rue 6						

Festive Puzzle Fun

Answers for word search and crossword found on pg. 22



10

19

12

16

17 18

15





Snap a great Christmas card photo

Greeting cards are among the first signs that the holiday season has arrived. Mailboxes are filled with cards and email inboxes have new messages popping up each day wishing others well. Many of these greetings feature family photos.

A Shutterfly poll conducted by Ipsos in 2021 discovered that, while traditional holiday messages are by far the most popular missives at 63 percent, younger age groups show more interest in other types of cards, such as photo cards (between 34 and 38 percent depending on age group). Forty-one percent of people polled prefer to receive photo cards. That means holiday well-wishers may want to brush up on their photography skills.

- Keep cards in the back of your mind. While the Norman Rockwell-esque family tableau or a wintry Christmas scene is a go-to holiday card, any photo-worthy moment throughout the year can suffice. Keep a lookout for ideas while vacationing or enjoying time together as a family.
- Avoid busy prints. Stick to solid colors when posing for holiday photos; otherwise, recipients' eyes may not know where to look when viewing the photo. Photo subjects should coordinate, but wardrobes that completely match can seem contrived.




- Plan around nap times. If photos involve young children, schedule the photo shoot to occur when children are well-rested and fed. Now may be the time to offer kids treats they don't normally get in an effort to reward patience and happy smiles.
- Avoid red eye. Proper lighting can help avoid the occurrence of "red eye" in photographs, which happens when the flash bounces off a wide pupil. Asking subjects to look into bright light before the photo, or utilizing a camera that snaps a small burst of flash before the actual flash, can help alleviate this problem.
- Embrace candid shots or mixups. Some of the

funniest and most memorable photos are when things didn't go according to plan. A crying infant or a parent looking away from the lens may not be magazine worthy, but don't be so quick to discard those less-than-perfect snaps.

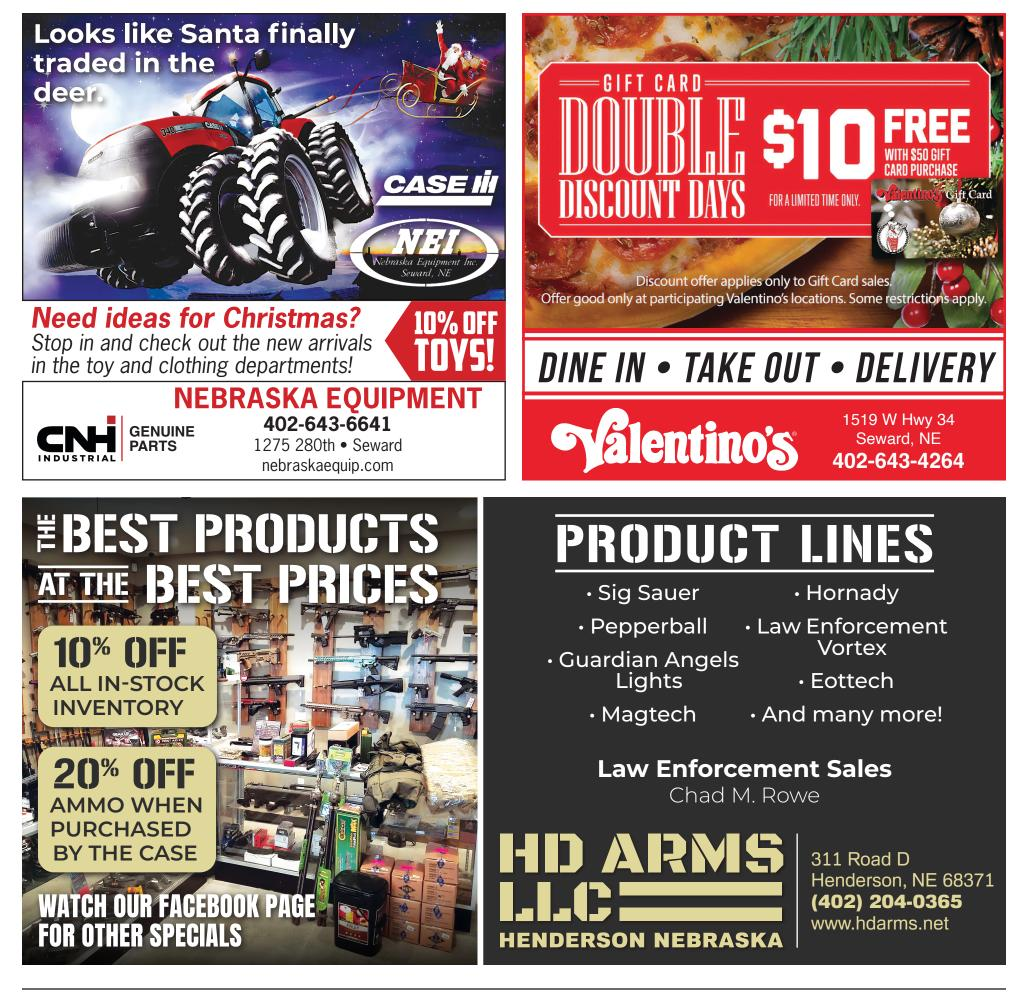
- Zoom in tight and cropped. Card recipients want to look at you and not the surroundings. Avoid landscape shots on holiday cards, and be sure to focus on the subjects' faces as much as possible.
- Angle correctly for flattering photos. Adjust your body posture to look your best. Turn the lower half of your body to the side and then adjust the upper half to move slightly toward the camera to appear more svelte. Position the camera lens at eye level or above to avoid double chins in photos.
- Show off your sense of humor. You can show friends and family you like to laugh by posing in funny ways or by mimicking pop culture references in your photo cards. Recreate childhood photos of yore, or imitate photos from album covers or movie posters.
- Relax and have fun with holiday greeting cards. Plan outfits, watch lighting and catch kids at the right time to create memorable cards.







 Page 19
 •
 October 25, 2023
 •
 Seward County Independent | The Crete News | The Milford Times | The Friend Sentinel | The Wilber Republican



DECEMBER 7 - 11 TICKETS and SHOW TIMES . . . Get your tickets before they sell out!

Thursday, Saturday, Monday, Dec. 7, 9, 11: \$18 (\$12 - ages 12 & under) Concessions—Doors open at 6:30; show at 7:00.

Friday, Dec. 8: \$30 Roast Beef Dinner catered by Pizza Kitchen with desserts by Olde Glory. Doors open at 6:00; dinner at 6:30; show at 7:15. *Tickets must be purchased by Tuesday, December 5th, for the dinner.*

Sunday, Dec. 10: \$25 Dessert Matinee—Doors open at 1:30; show at 2:00.

Show Sponsored in part by Pizza Kitchen of Milford and Pac N Save Grocery

DECEMBER 15—Sally Jost Christmas Show

Tickets: \$20 (includes desserts by Rue 6). Cash bar by Junto Wine. Doors open at 6:00; show at 7:00.

Tickets online at OldeGlorySewardNE.com or by calling 402-304-5392.

NOT A CREATURE WAS STIRRING... ... NOT EVEN A MOOSE

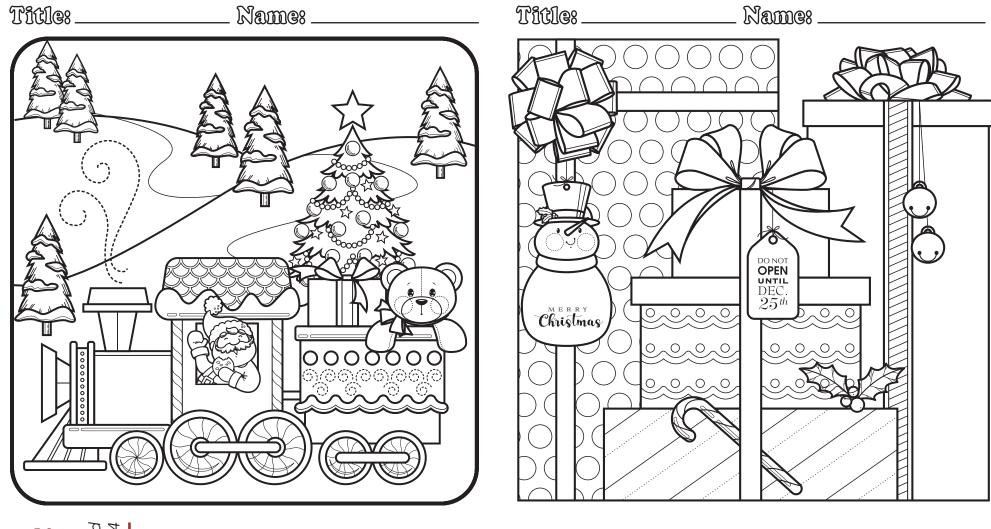
By Pat Cook Produced by special arrangement with Eldridge Publishing Co





Page 21 • October 25, 2023 • Seward County Independent | The Crete News | The Milford Times | The Friend Sentinel | The Wilber Republican





	found pg. 14	Deck the Halls Word Search Answers																																						Crc	ossv	vorc	A	ารพ	rers				
N	rles on J	S	D	С	W	R	С	М	Ε	Н	W	S	S	Y	С	Е	С	Ν	М	Е	Α	S			Α	Р	E		A C	P		А	С	Т															
N	Puzzles on p	ambles lves.	Ν	G	Ν	R	Η	Y	E	W	R	Ν	Ι	Ν	Η	U	D	С	G	Ρ	Η	Ρ			W	A	Х		P A	L		Р	Α	С															
	P	an Ive	A	L R	B	E	D	A		N	G	0	M	В	R	H	G	U	0	B	A	S	s	Т	T	С	н		P F)	Р	s	н	Α	W													
		& scraml emselves	R	к І	Ъ Н	C	E	P C	D A	R	0	M	N	П	S	E	E	R	W	D	U	L.		1	N		A	G	E	Р	L	Α	С	A		Е													
		er er	A	R	A	A	U	U	Т	D	G	Α	N	0	Т	Т	0	I	0	F	F	E	R	E	G	A			– A	P		R	A	D		D													
		am s th	G	R	Т	R	F	Κ	Α	Ι	Т	Ν	L	D	М	Ν	Т	D	D	Ι	Ρ	В					E		s	Ē		E	D																
	Č	е е	N	F	N	C	U	D	L	I	Y	E	W	N	A	A	E	N	N	R	0	T									-			-															
		rypto puzzl	A G	2	A		A	G	IF N	T W	A H	D	H	R	С		T	A	R G	D	U	S W	F	1	Ν	E	S	S	E	D	E		E			S													
			S	Ē	Y	N	D	0	I	D	Ľ	G	Ť	W	R	W	s	s	Y	L	I	Т	0	С	Α					_				Р	E	A													
		2.2	W	I	D	E	С	0	R	A	Т	E	Ū	F	E	W	I	S	Ē	A	C	R	Ν	Е	В	U	L	A	S	Р	A	S	S	А	G	Е													
		4~	D	G	L	U	Η	W	R	Е	Α	Т	Н	C	Ε	D	М	Т	L	С	Y	L				P	A	G	E	U	Т	A	Н																
*		Answers are or	Y	H	Y	M	U	L	Ι	N	Ι	C	I	R	H	P	T	K	Α	E	0	N	Р	Α	D	D	I	E	s	В	0	М	I	Ν	G	0													
		nsv at	W O	۲ F	D	W	0 F	G	N	5	B	W	R	R	A	W	E	N	K U	R D	A	H	Р	н	R	A	s	E	s	Е	М	В	R	0	ī	L													
		Ā	D	C	F	A	A	N	G	E	L	Y	A	L	P	S	I	D	K	K	Ē	Ĺ	В	Α	T	т	s		I A	R		А	R	Е	N	А													
			Ν	Y	L	L	0	Н	0	R	Ν	Α	М	E	Ν	T	S	F	W	Ρ	Е	Α			N		E		LA	-	-	Е	Е																
			Ι	S	Т	H	G	Ι	L	D	E	G	N	Ι	R	Τ	S	Ν	L	М	Ρ	В								-				-															
			W	Ν	0	S	G	N	I	K	С	0	T	S	Н	С	G	Ρ	Y	I	S	S			A	D	Z		E	i Y		D	D	S															



Shop 100s of Deals

Appliances Mattresses

Electronics Furniture

Parts & Service

At Lichti's TV, Appliance, & Furniture Center, our customer service doesn't stop at the purchase or delivery and installation. If service is required in the future, you can rest assured of the same dedication to exceptional assistance. Our specially trained service technicians are readily available to handle your washer, dryer, refrigerator, freezer, oven, range, dishwasher, and microwave service needs whether in or out of warranty. We service appliances under manufacturer warranty that was purchased here and any appliance outside that warranty regardless of where it was purchased.



TV, APPLIANCE & FURNITURE CENTE



220 E. Nobes Rd. • York, NE • 888-832-5569 • 402-362-5569 M,T,W 8:30-6 • Thurs. 8:30-8 • Fri.-Sat. 8:30-5





LET US DO THE COOKING!

ANNUAL THANKSGIVING BUFFET SUNDAY, NOV. 12 | 11:00 AM - 2:00 PM

We will gladly customize any catering! Ask about our new



ANNUAL CHRISTMAS BUFFET SUNDAY, DEC. 17 | 11:00 AM - 2:00 PM

> HOLIDAY HOURS: Nov. 23, Thanksgiving Day - CLOSED Dec. 24 - Closing at 4:30 pm Dec. 25, Christmas Day - CLOSED Dec. 31 - Closing at 4:30 pm Jan. 1, New Year's Day - CLOSED

Pizza est. 1986 Kitchen Milford, NE

411 FIRST ST., MILFORD, NE 68405 | 402-761-2110 WWW.PIZZAKITCHENNE.COM

Follow us on **Facebook**